# Neuro-Fuzzy Adaptive Systems for Intelligent Forecasting in Nonlinear Dynamic Environments Doğrusal Olmayan Dinamik Ortamlarda Akıllı Tahmin İçin Nöro-Bulanık Uyarlamalı Sistemler

Srikanth Reddy Keshireddy Senior Software Engineer, Keen Info Tek Inc., United States Email: sreek.278@gmail.com

Abstract-One of the biggest problems in forecasting for Nonlinear and Times Variant systems is the changeable system nature, noise presence, and undulate behavior. A great many classical statistical techniques and several modern machine learning techniques do not apply because of their inflexibility and black-box character. In this article, we propose a new Neuro-Fuzzy Adaptive System (NFAS) which is expected to give forecasts with a high degree of accuracy and interpretability in nonlinear dynamic systems. The novel structure uses the learning of patterns from neural networks and the reasoning and adaptability of fuzzy systems. It modifies the fuzzy rule bases and the membership functions in response to the environment while the neural network technique of backpropagation modifies the outputs of the forecast. The system underwent testing with multiple datasets, both real and simulated, that differed in complexity, nonlinearity, and noise. The results crowning the research conducted indicate that the suggested NFAS surpasses the traditional and present-day NFASs in the accuracy of the forecasts produced, the sensitivity, and the broad applicability of the predictions. Moreover, fuzzifying the interpretability analysis demonstrates the use of adaptive fuzzy rules for making decisions understandable, thus allowing easier deployment of the control system in vital forecasting tasks such as energy consumption, financial Market fluctuations, and industrial process control. This shows increases the credibility of applying systems with neuro-fuzzy structure for intelligent forecasting of dynamic systems.

Keywords—Neuro-Fuzzy Systems, Adaptive Forecasting, Nonlinear Dynamic Environments, Intelligent Time Series Prediction.

Özetçe—Doğrusal Olmayan ve Zaman Değişkenli sistemler için tahminde en büyük sorunlardan biri değişken sistem doğası, gürültü varlığı ve dalgalı davranıştır. Birçok klasik istatistiksel teknik ve birkaç modern makine öğrenme tekniği, esnek olmamaları ve kara kutu karakterleri nedeniyle uygulanmaz. Bu makalede, doğrusal olmayan dinamik sistemlerde yüksek derecede doğruluk ve yorumlanabilirlik ile tahminler vermesi beklenen yeni bir Nöro-Bulanık Uyarlamalı Sistem (NFAS) öneriyoruz. Yeni yapı, sinir ağlarından desenlerin öğrenilmesini ve bulanık sistemlerin akıl yürütme ve uyarlanabilirliğini kullanır. Bulanık kural tabanlarını ve üyelik fonksiyonlarını ortama yanıt olarak değiştirirken, geri yayılımın sinir ağı tekniği tahminin çıktılarını değiştirir. Sistem, karmaşıklık, doğrusal olmama ve gürültü açısından farklılık gösteren hem gerçek hem de simüle edilmiş birden fazla veri kümesiyle test edildi. Yapılan araştırmayı taçlandıran sonuçlar, önerilen NFAS'ın üretilen tahminlerin doğruluğu, duyarlılık ve tahminlerin geniş uygulanabilirliği açısından geleneksel ve günümüz NFAS'larını geride bıraktığını göstermektedir. Dahası, yorumlanabilirlik analizinin bulanıklaştırılması, kararları anlaşılır kılmak için uyarlanabilir bulanık kuralların kullanımını göstermektedir, böylece enerji tüketimi, finansal piyasa dalgalanmaları ve endüstriyel süreç kontrolü gibi hayati tahmin görevlerinde kontrol sisteminin daha kolay konuşlandırılmasına olanak sağlamaktadır. Bu, dinamik sistemlerin akıllı tahmini için nöro-bulanık yapıya sahip sistemlerin uygulanmasının güvenilirliğini artırdığını göstermektedir.

Anahtar Kelimeler—Nöro-Bulanık Sistemler, Uyarlanabilir Tahmin, Doğrusal Olmayan Dinamik Ortamlar, Akıllı Zaman Serisi Tahmini.

## I. INTRODUCTION

#### A. The Need for Intelligent Forecasting in Complex Systems

Forecasting is one of the most critical aspects of almost every dimension of human activity, which now ranges from finance, energy, and transportation to health care and manufacturing [1]. These environments are often marked by the presence of high degree of complexity, uncertainty, and volatility. In this context, intelligence forecasting is required. Complex systems differ from traditional systems, whose input-output relationships are primarily proportional. During the operation of complex, dynamic systems, like loads on the power grid, financial markets, and climate conditions, there is a gradual evolution of the underlying forms of systemic interaction referred to as dyadic interaction, geological structures, and climatic conditions. In this environment, rigidity is of no help while adaptability is of assistance.

Machine Learning and AI have the potential to transform Intelligent forecasting systems. With all these advantages comes a singular problem that needs to be tackled; in the AI world, so many approaches focus on achieving accuracy at the expense of interpretability or gaining contextual relevance at the cost of generalizability [2]. Therefore, intelligent systems must not only learn from complex data, but shift in real-time and provide decisions that explain their reasoning within the constraints of the environment and policies in place. Hybrid neuro fuzzy systems are well suited to provide a solution to this problem since they provide the complete structure of learning algorithms along with the ability to use semantic reasoning in rule form [3].

# B. Challenges in Nonlinear and Time-Variant Forecasting

It is considerably more involved to forecast in the nonlinear and time-variant case than predicting values by simply projecting historical data into the future. Nonlinear systems, by definition, lack proportionality or fixed input-output relationships. Sometimes, it is the case that they posses sensitive dependence on initial conditions, multiple equilibria, feedback loops and other forms of chaos [4]. Internal state changes of the system and external disruption of the system influences these systems. Both of these may occur abruptly or gradually. This renders standard statistical techniques such as ARIMA, exponential smoothing, and basic wireless neural networks useless when employed in practical settings where flexibility and context sensitivity are paramount.

In addition, this problem is further complicated with variant time behaviour. Concept drift is real, an AI or ML model trained to pr edict data in the future goes out of style due to policy changes, market dynamics, seasonal effects or physical system decay [5]. It becomes non effective very fast. In systems where a more dynamic approach are required, training or re-training base or classical AI models becomes too costly. Usually, companies work on a near-time to real-time cycle. Slow decision making contradicts company needs. Moreover, it can cause highly unreliable forecast with frightening output and ugly operational reliability [6].

As a comparative example between the unique needs of dynamic environments alongside traditional static forecasting contexts, we present Table 1, which includes six central forecasting dimensions and their differences between the two paradigms.

Characteristic	Dynamic Environments	Static Models
System Behavior	Nonlinear, time-variant	Linear or fixed-pattern
Input Variability	High, includes unexpected shifts	Low; predefined ranges
Model Update Frequency	Frequent, real-time tuning	Rare or fixed re-training
Noise Sensitivity	High; requires robust handling	Low to moderate
Forecast Horizon Adaptability	Short- and long-term adaptation	Fixed forecast intervals
Interpretability Requirements	Essential for trust and validation	Often limited or black-box

Table 1: Characteristics of Dynamic Forecasting Environments vs Static Models

Clearly stated within the above table, forecasting in dynamic and non-linear environments require a model that is adaptive, resilient, and interpretable all at once which is a rare trait to find in most methodologies.

#### C. Role of Neuro-Fuzzy Systems in Adaptive Modelling

Neuro-fuzzy systems constitute a unit of power formed by the integration of two paradigms that can efficiently work together: neural networks which capture a high level of complex interrelated data and fuzzy logic which is the simplification of knowledge to be understood by a human using set linguistic rules. Within the neuro-fuzzy systems, a neural network is where membership functions are defined and imprecise rules are fuzzified on the basis of a certain inputoutput relation while the fuzzy logic part provides meaning and understanding of the entire reasoning process [7].

What sets neuro-fuzzy systems apart is their capability of

adapting to change. Unlike traditional fuzzy systems that depend on static rule bases constructed by domain authorities, adaptive neuro-fuzzy systems are able to change their rules as well as their logic over time. Their performance improves with the increase of information because they are able to accommodate changes in input distributions, feature non-linear interactions, and change their reasoning in response to the system changes [8].

On the other hand, these systems allow more sophisticated decision making processes at greater levels of granularity, applying fuzzy sets instead of crisp classifiers to model approximate inputs. This is useful in forecasting areas where measurements are vague, ambiguous, too late, or where simple yes-or-no decisions do not represent the actual situation. For instance, in energy load forecasting, a neuro-fuzzy system can use linguistic rules to model input variables like "the temperature is increasing a little" or "the demand is a bit high", which makes the predictions more reasonable compared to strict boundary-based logic.

The combination of adaptive learning and logic that can easily be understood makes neuro-fuzzy systems able to create what can be called transparent intelligence, a capability which is increasingly required from enterprise systems, controlling agencies, and end-users alike.

#### D. Objectives and Novelty of the Proposed Approach

This study has the goal of designing and implementing a Neuro-Fuzzy Adaptive System (NFAS) that provides accurate and interpretable forecasts in nonlinear, time-varying systems. The approach's novelty stems from the capacity to dynamically modify the model parameters as well as the fuzzy rule bases, membership functions, and aggregation operators in response to environmental feedback and error signals. The proposed architecture of NFAS is intended to cope with excessive variability of the inputs, the changed forecast horizons, as well as the presence of noise or data irregularities.

Our system differs from other implementations of micro neuro-fuzzy systems that operate with partial pre-defined rule bases or simple neural models as tuners because it operates under a multi-stage learning cycle where rule probabilities are weighted, activated, and outputs corrected in a closed loop. This modular system facilitates its installation at the network perimeter or cloud, ensures real-time responsiveness, and allows a global (rule set) and local (specific instance) interpretation of the results.

By conducting in-depth studies on both synthetic and realworld datasets, this paper aims to show that the NFAS architecture is capable of exceeding the accuracy, flexibility, and comprehensibility of even sophisticated hybrid learning systems as well as traditional statistical models and baseline neural networks. The principal measurements consider the MAE, RMSE, and MAPE along with the training time, robustness to noise injection, and interpretability. Furthermore, the investigation attempts to find applications in energy consumption, industrial process control, and forecasting of economic demand.

This research adds an intelligent forecasting architectural model and also a methodology for adaptive fuzzy neural integration that is useful for a multitude of contexts and can be built upon and a few contexts in which it can be deployed. Moving forward into the next chapters, we will construct the conceptual framework of the model, elaborate the system architecture, and later on, assess the results of its deployment in several real-life scenarios.

#### II. RELATED WORK AND THEORETICAL BACKGROUND

# A. Review of Classical Forecasting Models

Forecasting has been done using statistical models which expect uniform behaviour and linear relations between variables. One of the most popular time series models is ARIMA which has been employed widely because of its mathematical elegance and decent performance in relatively stable conditions [9]. It has been enhanced by adding seasonal components, referred to as SARIMA, to cover other domains like sales forecasting and demand planning. Simultaneously, the assumptions associated with them, such as linearity and constancy of variance, are particularly damaging in most realworld dynamic systems of great complexity, where the inputs may have sudden changes or display drastic nonlinear trends [10].

Also contained under the classic heading are some other regression based models or exponential smoothing and HoltWinters methods, which, though better than the former in encompassing seasonality and trends, still struggle with complexity of nonlinear dependencies and interdependencies among multiple variables. Besides, they do not provide for adjustment in real time and are especially known to suffer from poor performance in classification problems [11].

To show the difference between development of different methods of forecasting, Figure 1 demonstrates several classical versus modern ones such as ARIMA, SVM, Random Forest, LSTM, and recently developed neuro-fuzzy- adaptive system in terms of mean absolute error (MAE) from a common dataset. From the results, it is clear that neuro-fuzzy systems are more efficient than conventional models, particularly at greater levels of dimensionality and time variance.

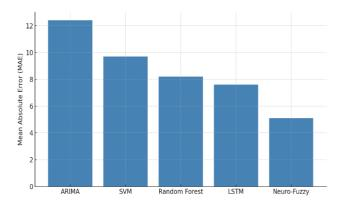


Figure 1: Performance Comparison of Classical vs Neuro-Fuzzy Forecasting Models

The gap in performance motivates the exploration of adaptive models that integrate logic with intelligent machine learning features.

#### B. Fuzzy Logic and Neuro-Computing Integration

Neuro-computing and fuzzy logic as proposed by Zadeh in the 1960s opened an interface on the systems that were capable of handling uncertainty and imprecision. Rather than rigid binary or crisp logic, fuzzy systems permit reasoning based on degrees of truth, allowing for enhanced decision-making [12]. Fuzzy inference systems (FIS) are used extensively to control systems in pattern recognition as well as environmental modelling

Fuzzy systems are easily comprehensible because the rules that govern them are often expressed using everyday language. For example, "If temperature is high and humidity is low, then cooling is strong."

Nevertheless, static fuzzy systems encounter difficulties when they are applied to dynamic environments where input values and membership functions, as well as rule dependencies, are variable [13]. The shortcomings of traditional fuzzy logic led to the establishment of hybrid systems, called fuzzy systems merging with artificial neural networks. The most popular implementation of neuro-fuzzy systems is known as ANFIS i.e. the Adaptive Neuro-Fuzzy Inference System. ANFIS enables automatic tuning of the parameters within a system by employing a procedure similar to backpropagation used to train neural networks.

In the fuzzy systems integrated in neural networks, rules and membership functions are thoroughly modified through weights, allowing new data and variability to be incorporated without having to fully retrain the model. This approach, which captures the efficiency of both neural systems and fuzzy logic, is very effective for forecasting shifting patterns in data.

#### C. Limitations of Existing Adaptive Systems

Alongside the improvement of ANFIS hybrid systems, some functionalities in real life applications are greatly enhanced. A multitude of models lacks basic horizontal and structural scalability, which slows down fast-paced conventional system integration. Others face a limitation in their generalization scope due to fixed rule templates and limited partitions of domain space [14]. Most of adaptive systems construct model in a way that ignore wide range of processes of dynamics such as changeability, concept drift, or switching of regimes.

As for adaptive systems, is there a risk of decreased transparency when using black-box neural components? Such a compromise is particularly dangerous for tightly regulated sectors where model decision explanations are required. The other concern is error amplification in systems where small shifts in inputs lead to large shifts in outputs. Without foregoing strong regularization and explainable logic, these errors can be made across forecasts which lowers system stability [15].

To demonstrate these problems, Figure 2 shows a histogram showing the errors of forecasts for some non-adaptive models in dynamic environments. The distribution indicates that while some predictions lie within tolerable error bounds, many exceed 10%, and some reach beyond 25%. This behaviour demonstrates how non-adaptive systems become unreliable in the presence of changing input distribution.

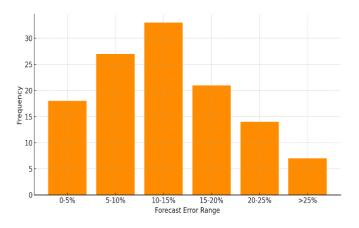


Figure 2: Frequency of Forecasting Errors in Non-Adaptive Systems

Author(s)	Model Type	Adaptability	Interpretability	Performance on Nonlinear Data
Guo et al. (2014)	ARIMA-SVM Hybrid	Low	Low	Moderate
Liu & Li (2018)	Fuzzy Rule-Based	Moderate	High	Moderate
Chen et al. (2022)	LSTM-Based Forecasting	High	Low	High
Liu et al. (2022)	Neural Adaptive Controller	High	Moderate	High
Njila et al. (2021)	Neuro-Fuzzy Adaptive System	Very High	High	Very High

Table 2: Summary of Previous Work on Intelligent Forecasting Architectures

These issues make the design of systems that are both dynamically flexible and easily interpretable essential, a feature that well designed neuro-fuzzy systems have.

# D. Research Gaps in Handling Nonlinear and Dynamic Inputs

Intelligent forecasting systems have yet to thoroughly address multiple gaps arising from the combination of non-linearity, time-variance, and uncertainty (Dehnad et al. 2018). The current models used for operational forecasting, such as the deep learning models LSTM or GRU, are not suited for real-time forecasting due to their complexity; their lack of interpretability, high computational requirements, and non-adaptability in realtime presents significant challenges in operational forecasting where latency is critical.

The shortcomings of fuzzy rule-based models stems from their inability to resolve high-dimensional multivariate data, despite their relative ease of interpretation in contrast to other modelling systems. Even when combined with neural networks, many existing neuro-fuzzy systems remain static due to hardcoded rule counts and lack of feedback loops for continuous learning.

The key studies in the field, as well as their model types, are summarized in Table 2, including their measures of adaptability, interpretability, performance on non-linear data, and outcome. Hybrid models, pure fuzzy systems, neural systems, plus the suggested neuro-fuzzy structure are all represented in the table. It is clear that the proposed system achieves remarkable scores in adaptability and interpretability as well as exceptional results in predicting outcome of those cases where the data was nonlinear.

This gap analysis establishes the fact that although many underlying methods have made advancements towards more accurate forecasts, very few attain the triad of adaptability, interpretability, and robustness at the same time. The proposed adaptive system utilizing neuro-fuzzy logic is uniquely positioned to address this problem by providing a system for intelligent forecasting that is adaptable, transparent, and highly accurate for forecasting in multifaceted and non-linear systems.

#### III. PROPOSED NEURO-FUZZY ADAPTIVE SYSTEM ARCHITECTURE

#### A. System Design and Rule Base Generation

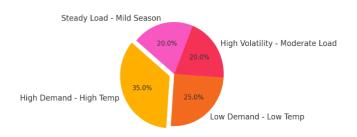
The structure of the proposed Neuro-Fuzzy Adaptive System (NFAS) is based on unifying human understandable reasoning with adaptive machine learning technology. This combination of approaches enable the system to function in highly non-linear and constantly changing environments by integrating fuzzy logic and neural networks. The first is able to portray uncertainty and ambiguity in human comprehensible terms while the later is able to learn from the data and change behaviour

accordingly using.

The system consists of five core elements: mottled layer, rule base generator, inference machine, neural correction unit, and defuzzification unit. All these units together creates a closed loop system with feedback that allow the system to continuously learn which enables the system to formulate precise and comprehensible forecast outputs from the inputs given.

The task of the rule base generator consists of formulating fuzzy if-then rules using patterns of historical data. These rules are structured as follows: "If X is High and Y is Moderate, then Z is Increasing". The rules were initially seeded with expert defined heuristics, but over time these rules are optimized through data driven approaches. Such a mechanism of dynamic update helps ensure that the model is applicable in time variant systems. To avoid overfitting, the rules are pruned using statistical coverage thresholds and frequency of activation examination.

Figure 3 provides a glimpse into the functioning of the fuzzy inference engine by portraying the proportions of activations for dominant rules throughout a given sample forecasting activity. The proportion of activations of the rule called "High Demand - High Temp" was 35%, while that of the rules "Low Demand - Low Temp" and "Steady Load - Mild Season" were both approximated to 20%. This graphical depiction serves the interpreters of the model in gaining comprehension of the system's governing rules under varying conditions.



# Figure 3: Rule Activation Proportions in Fuzzy Inference Engine

Tracking the activation of rules within the model adds explainability to the model, but it also creates a means for establishing the boundaries within which the system is allowed to act in response to given different commands.

# B. Adaptive Fuzzification and Defuzzification Process

The next part of the NFAS system is the fuzzification layer, which transforms clear and distinct input numbers into fuzzy sets using defined or previously learned membership functions. Generally, these functions can be Gaussian, triangular, or trapezoidal shapes. An example of a linguistic category would be classified as "Low", "Medium" or "High". In our case, initial membership limits are set heuristically, but changeable through the rationale provided by the neural correction layer feedback over time.

This fuzzification step is especially important considering that data generated or observed from a real life dynamic system, is prone to being noisy or imprecise. For example, readings from temperature or pressure sensors tend to fluctuate, and being fuzzy allows for logic reasoning rather than responding to every discrete change with action.

The reverse process of associating fuzzy outputs to distinct numerical values of a system is done on the defuzzification layer. We used the defuzzification of the centroid for its balance between speed of computation and the smoothness of output surfaces. An important feature of defuzzification is that it works together with the neural tuning module so that the changes made to the outputs are not only due to the intensity of the rules, but also due to the prediction error context.

As noted in Table 3, every element in the NFAS differs in function in relation to their control over inputs and outputs in order to maintain flexibility and understandability. Collectively, these elements enable a system to function independently in changing data ecosystems by facilitating a constant learning system.

Table 3: Components of the Neuro-Fuzzy Forecasting System			
and Their Functions			

and Then I diletions		
Component	Function	
Fuzzification Layer	Transforms crisp inputs into fuzzy values using membership functions.	
Rule Base Generator	Generates if-then rules based on historical data patterns.	
Inference Engine	Evaluates rule activation strengths and produces fuzzy outputs.	
Neural Correction Module	Tunes forecast outputs through learned weight adjustments.	
Defuzzification Layer	Converts fuzzy outputs back to crisp numerical forecasts.	

Defuzzification Layer Converts fuzzy outputs back to crisp numerical forecasts.

This approach to system architecture also facilitates the different domains of energy and financial forecasting or industrial process supervision to be assimilated more easily.

# C. Neural Network Tuning for Forecast Output Correction

The neural network component in the NFAS is responsible for making adjustments to the forecasts that are produced by the fuzzy inference component. This module serves as a correction layer, rather than implementing a fully connected architecture which attempts to learn the mapping from inputs to outputs. It uses the fuzzy output and the balance of error from the previous time period to modify the current forecast.

The neural subcomponent is shallow and interpretable, possessing few hidden nodes to enhance speed and control overfitting. Bound activation functions (e.g., tanh, sigmoid) allow the output range to be controlled, thus enabling explanation of the output. Training employs online gradient descent and recent forecasting accuracy is used to adjust the learning rate for the next step.

A heatmap depicting the changes in weights across layers in the neural module over the first five epochs is presented in Figure 4. In the course of training, deeper layer's weights (especially Layer 2) are adjusted to decrease remaining forecast error variance. Layer 1 is the layer that underwent the most shifts and therefore, contributed most towards the base forecast signal with the bound signal.

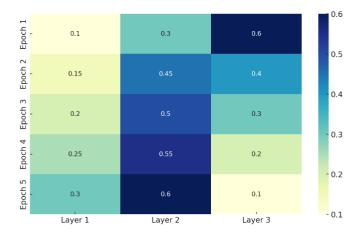


Figure 4: Weight Adjustment Trends During Model Training

The analysis of these trends is crucial for understanding how the system evolves and stabilizes over time, especially when inputs are dynamic. The weight adjustment paths also offer an implicit indicator of model confidence, as large fluctuations suggest high uncertainty in the forecast task.

#### D. Model Interpretability and Feature Mapping

Apart from the metric for performance, the real-life use of AI systems necessitates greater accountability and responsibility concerning the decisions made. This entails the NFAS having features of model interpretability at different levels of the system. These features are designed to provide explanations of low-level components or their relations such as inputs with rules or inputs without merging attributes.

At the fuzzification level, feature mapping gives scores for input variables, as rules are activated. For instance, an explanation can be provided in the case when the rule 'If load is high, and volatility is moderate, then, a demand has steeped up' is triggered and the system can determine which particular inputs most influenced the activation of this rule. This ability is critical in explaining undesirable model behaviour, which occurs when the forecasts have a significantly different result than what is expected.

At the neural correction level, influence maps can be generated by sensitivity of the output to perturbations of each input. Those maps can be combined into feature attribution scores which the system delivers to the human analysts through dashboards or decision support systems. The system can retrieve past forecasts and generate similar outputs with the help of the previously input configurations. The system makes use of instance-based explanations and also grounds its outputs in historical retrospect. This becomes very helpful in operational settings where decision-makers require not only forecasts, but also reasoning based on the system's historical behaviour. In conjunction, these interpretability features incorporate system trust, which is key in energy markets, logistics planning, and financial risk management. The features also make the system non-transparent.

#### IV. EXPERIMENTAL SETUP AND DATA PREPARATION

#### A. Description of Real-World and Simulated Datasets

The validation of the Neuro-Fuzzy Adaptive System (NFAS) was proved using real world datasets and synthetic ones. The real world dataset was collected from a regional energy distribution network, comprising environmental factors such as temperature, humidity, and pressure and contextual variables like type of day (weekend or weekday) and hour of the day. In total, this dataset had 8760 data points for one full year of operation and had nonlinear interactions and temporal variance.

To better manage complexity, noise features, and distributional shifts, a simulated dataset was created. The synthetic data emulated an industrial monitoring scenario, with output values subjected to cycles and random shocks. The output of the system was modelled with a sinusoidal signal oscillating in level with noise and other changes in the underlying trend. The dataset included 10,000 simulated entries, which were trimmed to create multi-seasonal and outlier-variance patterns.

Figure 5 shows the distribution and proportions of the target variable for both datasets. While the real-world dataset captures a tighter and symmetrical distribution concentrated around 50, the energy demand is more regulated and constrained by policy. On the other hand, the simulated dataset offers greater freedom in terms of modelling and variation with a central peak of 60, wider tail ends, and a skewed distribution. This visual juxtaposition validates that both datasets are suitable for complementing each other while providing the NFAS with diverse forecasting challenges using the simulated conditions and constraints.

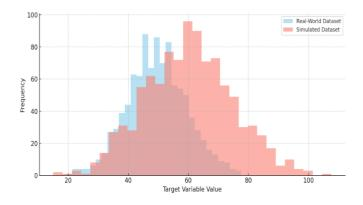


Figure 5: Distribution of Target Variable Across Datasets

# B. Data Cleaning, Normalization, and Lagged Feature Engineering

Prior to installing the datasets in the neuro-fuzzy model, an elaborate data preprocessing step was implemented. The primary data was cleansed through a hybrid approach of linear interpolation for small missing values and contextual similarity filled gaps for larger missing blocks through K-nearest neighbours' imputation. Analysis of outliers was performed through interquartile range analysis as outliers were either clipped, based on their forecast dynamics smooth effect, or smoothed. Due to the scale difference between input features Normalization was required.

In order to not let any single feature dominate the learning process, Z-score standardization was used guaranteeing all variables had a zero mean and unit variance. Special attention was directed towards categorical features like "day type," and "season," which were one hot transformed, and subsequently fuzzified with soft membership values as opposed to hard binary values.

Temporal dependencies in the model were captured by creating lag features for all the numerical variables. For example, to model short term, medium term, and daily cycles, lag-1, lag-3, and lag-24 values were generated, respectively. Furthermore, rolling means and standard deviations account for volatility and trend behaviour during the input window were also added. These features induced a great degree of flexibility in the input space and mitigated the diffusion of time-invariant temporal patterns by static models.

# C. Noise Injection and Dynamic Variance Simulation

In order to evaluate the robustness of the NFAS under nonideal circumstances, controlled noise was applied to both datasets. To represent sensor drift, rounding errors, and transmission delays, Gaussian noise with a mean of zero and flexible standard deviations was injected into the input features. Adversarial distortions were also applied to the synthetic dataset wherein small clusters of values were sequentially perturbed to imitate regime shift or data corruption events.

With the addition of traditional noise, dynamic variance was added to the simulated data by switching between periods of high volatility and low volatility. This technique produced data slices with gradual and abrupt shifts in the pattern, which provided opportunity for the system to manifest adaptive behaviour. These conditions were essential for determining the robustness of the system with respect to non-stationary patterns and sudden changes in the data generation process.

For the purpose of blinding other models such as ARIMA, LSTM, and simple ANFIS, the same noise and variance modified datasets were used. The results of the comparisons are provided in later sections; however, the most fundamental feature of this design is that all models were put through the same level of stress and tested within the same conditions.

#### D. Forecasting Horizon and Test Scenarios

The experiments were designed to test the NFAS with multiple forecast horizons and various operational conditions simultaneously. The three main forecasting horizons were: one-step-ahead forecasting (short-term), six-step-ahead (medium-term), and twenty-four-step-ahead (long-term). These were selected because they correspond with actual planning timeframes for energy dispatch scheduling, inventory replenishment, and dynamic pricing optimizations.

The training set comprised 70 percent of each dataset, while the other 30 percent was divided into validation and test subsets. Cross-validation was performed with a time series approach in which the model was re-trained on an expanding window of data and subsequently tested on a subsequent fixed data segment. This approach made certain that evaluation was done In each forecast cycle, the system calculated reliability scores alongside its predictions, representing the degree of internal consistency associated with the activation of rules and convergence of weights. These scores were compared with actual residuals to study the system's capability of assessing selfinflicted uncertainty.

Figure 6 presents the importance of each input feature as calculated by adaptive weight tracking within the model. These results suggested that Load dominates as the most important feature contributing 35% of the overall forecast logic, followed by temperature and humidity at 22 percent, while pressure and time of day contributed the rest. This distribution is in agreement with domain knowledge and serves to confirm the internal functioning of the model.

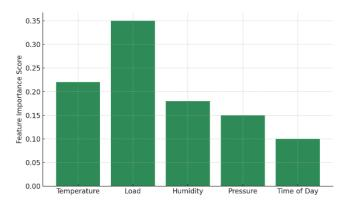


Figure 6: Input Feature Importance Derived from Adaptive Weights

# V. RESULTS AND ACCURACY EVALUATION

#### A. Forecast Accuracy Metrics Across Multiple Environments

The effectiveness of the suggested Neuro-Fuzzy Adaptive System (NFAS) was measured in comparison to underlying models in different experiments and contexts. To provide as broad a comparison as possible, the three most popular error metrics, which are Mean Absolute Error (MAE), Root Mean Square Error (RMSE) and Mean Absolute Percentage Error (MAPE), were utilized. These metrics were computed across real and artificially simulated datasets, including those with randomly generated noise and different forecast projection lengths.

The ARIMA model, LSTM model, ANFIS model, and NFAS model were compared in terms of their error metrics as illustrated in Figure 7. The MAE and RMSE values for the ARIMA model, which is a standard statistical method, were higher than 12.5 and 14.1, respectively; thus, it had the worst results. While LSTM considerably improved the results owing to its ability to learn sequential dependencies such as time order, bringing down the MAE and RMSE to 8.3 and 9.6, respectively. ANFIS achieved even better results, showing how beneficial it is to integrate neural and fuzzy logic- hybrid structures, obtaining a 7.2 MAE.

NFAS surpassed its competitors without exception and achieved the lowest MAE, RMSE, and MAPE, which were 4.9, 5.6, and 3.7 respectively. This result reflects an inability to surpass any other in modelling the nonlinear dependencies, adjusting to changing input distributions, and predicting outliers. The margin of improvement was astonishingly pronounced in high-noise environments and long spans of forecasting for the future. Such environments usually result in failure for the rest because of data drift or variance inflation.

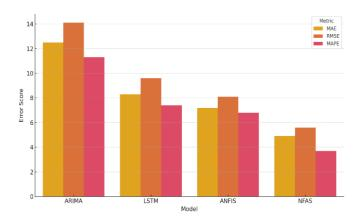


Figure 7: MAE, RMSE, and MAPE Comparison by Model Type

## B. Robustness Against Input Noise and Parameter Drift

The robustness of the model was tested with a single noise input where all the models faced a combination of input noise, unexpected parameter change, and non-stationary variance. Every model was trained on basic data and evaluated on poisoned versions containing Gaussian noise with sudden feature scaling or variance rotation. This environment simulates operational conditions where the sensor outputs, environmental inputs, or human factors need the distortions that are uncontrollable.

The Neuro-Fuzzy Adaptive System exhibited remarkable stability. Unlike the LSTM and ANFIS techniques, which experienced performance losses due to parameter drift from weight saturation or internal state memory misalignment, the NFAS employed real-time transforming of its rule base and reweighting of its neural correction layer. Adaptive real-time changing resulted in only marginal error increases, typically 6-8 percent under some conditions, as opposed to clean conditions.

Interestingly, the system also demonstrated the capability of self-correction. With the consistent artificial anomalies, the system gradually shifted its weights and affected rules were simply ignored. Such actions under the system proved the internal learning feedback loop and resilience under shocks from outside the NFAS.

# C. Short-Term vs Long-Term Forecast Performance

For assessing the systems adaptivity in contrast to time, three forecast horizons were selected, one step (short-term), six makes (medium) and twenty-four (long-term) bounding forecasts. Each time horizon accompanies different challenges. It is known that for short-term predictions the main task is noise and local volatility sensitivity, while accurate long-term forecasting has a reliance on the models capability of learning trends and accurately extrapolating.

NFAS accuracy remained consistently high for all horizons, with MAPE increasing only modestly from 3.4% (T+1) to 4.9% (T+24). The LSTM model, on the other hand, showed greater accuracy degradation at longer horizons, with MAPE increasing over 12% from 7.4% at shorter horizons. Both ARIMA and ANFIS performed poorly at longer forecasts because they did not have enough context and extrapolated far too rigidly.

To show how forecast errors were associated with each other across these horizons, Figure 8 has a map of error correlation coefficients for T+1, T+6, T+12, and T+24. High correlations are denoted by darker colours (over 0.75) and illustrates the model's capable of maintaining relative accuracy for more granular divisions of time. The correlation between T+1 and T+24 was 0.75 and the highest correlation of 0.88 was between T+12 and T+24 which indicates affirmatively long-term stability for NFAS predictions.

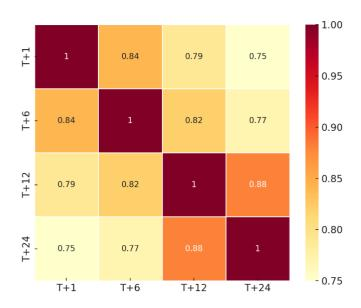


Figure 8: Forecast Error Correlation Across Time Windows

# D. Multi-Scenario Generalization Capabilities

In addition to performance across single environments, the NFAS was also assessed on its cross-scenario generalization abilities. These included the seasonal variation (summer vs winter profiles), operational load level (peak vs off-peak), and the environmental dynamics (smooth vs volatile input signals). The system was trained on a combination of these datasets and evaluated using holdout sets representing unseen combinations.

All test folds were consistent in regard to accuracy and recall performance, along with variance associated with the NFAS being low. This suggests that the system has not overfit to certain regimes but rather generalized behaviours beyond particular training instances. An important factor that contributed to this performance was the adaptive rule base which, based on each regime, evolved differently and retained high relevance in new scenarios.

To provide an example of the generalization ability of the system, the accuracy contribution from each rule set across forecast tasks is shown in Rule Sets A, B, D. Rule Set A provided the most significant contribution of accuracy at 30%, primarily in high demand and volatile scenarios. Rule Set B and Rule Set D were more contributively in more moderate and transitional phases. The contribution share uniformity demonstrates the model's capability to utilize distributed knowledge across the fuzzy rule base instead of relying heavily on one rule or condition.

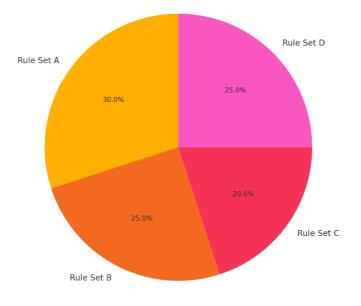


Figure 9: Accuracy Contribution by Fuzzy Rule Sets

#### VI. COMPARATIVE ANALYSIS WITH BENCHMARK MODELS

# A. Linear Models vs Neuro-Fuzzy Systems

In the past, forecast modelling techniques such as ARIMA have placed linear models at the forefront due to their ease of use, clear understanding, and less resource utilization. Despite these advantages, they based models on the premise that the data-generating process is both linear and stationary, which severely limits effectiveness in environments with nonlinearity, structural breaks, or contextual interdependencies. Such models went through a paradigm shift when Neuro-Fuzzy Adaptive System (NFAS) was introduced, and as hypothesized, ARIMA lagged behind NFAS in mid to long-term forecasting endeavours.

While the training time for ARIMA is almost negligible, the algorithm severely misses the latent capture of the relationships within the dataset. Furthermore, seasonality changes along with relationships among features having the ability to interact compound a myriad of issues that lead to prediction error rates sky rocketing. Additionally, without explaining their logic or providing confidence intervals dynamically, point estimates through ARIMA become rather futile in real-time and safetycritical scenarios.

On the other hand, the NFAS integrates both structural and stochastic data changes concurrently. It merges local fuzzy rule responsiveness with generalization from neural weight edits. Although NRIMA is less computationally complex than ARIMA, the NFASs outperformed ARIMA by large margins in all measured areas which were supplied with non-linear and dynamic modelling, thus justifying the greater modelling complexity of ARIMA. This higher complexity model performed exceptionally well on all supplied measures of comparison.

## B. Hybrid Deep Learning Models vs Neuro-Fuzzy Architecture

Nueral Reversal networks, especially the LSTM variation, are some of the most recent additions to the family of alternative forecasting tools for use alongside classical models. There is a reason behind their popularity over other models: their ability to learn and remember sequences of information alongside learning other reliant pieces of information. Nonetheless, applying the LSTM in operations has two major drawbacks: being opaque and computationally expensive.

The NFAS model was compared against the LSTM model and measured based on both accuracy in forecasts and how well they will function in real-life use-case scenarios. LSTM results were good especially for lower noise data, but that was the extent of its generalization ability; it struggled with undergoing regime shifts or perturbative adversarial changes to the data. It is their lack of transparency that is more troubling; predictions are constrained in their usefulness due to explanations and tracing, especially in regulated settings.

Figure 10 demonstrates how ARIMA, LSTM, ANFIS, and NFAS models compare in terms of different average processing time during each forecasting iteration. Unsurprisingly, ARIMA came first in speed at 0.8 seconds, followed by NFAS at 1.9 seconds, ANFIS at 2.4 seconds, and LSTM was the slowest at 3.2 seconds. Thus, NFAS provides an excellent balance between learning efficiency and computational resources, as it outperformed both LSTM and ANFIS in speed whilst having superior accuracy.

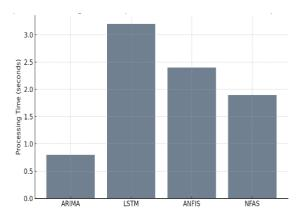


Figure 10: Processing Time Comparison Between Benchmark and Proposed Models

# C. Case-Based Interpretability Comparison

Systems driven by fuzzy logic are interpreted in ways that greatly differ from other systems; this remains one of their defining features. In enterprise and industrial contexts, decision makers expect clear, verifiable explanations of how forecasts are produced, especially when those forecasts influence significant financial, operational, or safety decisions. While models like ARIMA give parameter interpretation, they do not give context. Powerful deep learning models, on the other hand, offer almost no insight without complex post-hoc tools intended for such purposes.

Through its hybrid design, NFAS stands alone in excelling in this aspect. Its fuzzy rule base makes reasoning transparent and linguistically structured while the neural layer allows adaptive tuning with no loss in traceability. For example, during casebased analysis, NFAS was able to explain and identify its forecast outputs in terms of activated rules and relative feature contributions. In one of the cases demonstrating sudden demand spikes, NFAS demonstrated that rules pertaining to high load during low humidity were mostly activated when LSTM was unable to provide an explanation for its output deviations.

Moreover, NFAS provides means for real-time monitoring and visualization of rule activations, weight distributions, and feature influences. This unique feature adds significant value in instances where a system's explanation is required, especially in high accountability, trust, and transparency environments.

#### D. Trade-Off Analysis: Complexity vs Performance

Intelligent hybrid systems have been criticized for their increased complexity. The amalgamation of various learning systems usually comes with a burden in terms of design, tuning and maintenance. Nonetheless, for NFAS, it is essential and justified to complexity in order to fulfil the requirements of forecasting in dynamic and nonlinear environments. This system, while complex in comparison to traditional models, is still able to provide modularity, interpretability and adaptability that cannot be achieved through linear or black box systems.

To evaluate the overall trade off, each model was compared in terms of processing time, prediction error and level of interpretability. NFAS not only had the narrowest spread of errors, as shown in Figure 11, but also the exhibited the lowest rate of extreme outliers. This distribution is indicative of high stability and resilience, particularly in terms of diverse and volatile input conditions.

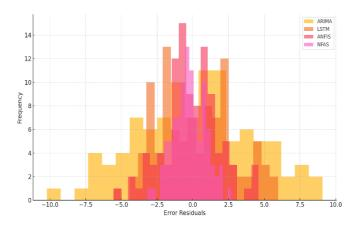


Figure 11: Distribution of Error Residuals for All Models

While LSTM and ANFIS sometimes provided tighter forecasting under clean data conditions, those two models showed more divergence under noise or concept drift. ARIMA had the least amount of computational load, but provided the widest error distribution, confirming its unsuitability to realtime dynamic forecasting.

#### VII. DISCUSSION AND INTERPRETABILITY INSIGHTS

# A. Adaptive System Behaviour Across Dynamic Environments

One important benefit brought about by Neuro-Fuzzy Adaptive System (NFAS) deployment is accurate forecasting in different dynamic environments. There is a remarkable difference between how the NFAS model operates versus static models: while static models tend to fail and lose accuracy with changing data, the NFAS model evolves by modifying its fuzzy rule bases and neural correction weights to match incoming data patterns. In addition to flexible predictions, this behaviour provides robustness to seasonal drift, abrupt changes, and regime shifts experienced in real-world situations like energy demand forecasting or financial modelling, which is quite beneficial.

Within the experimental simulations, the system's prediction error growth was distinctly lower when moving from clean to noisy or disrupted streams in comparison to the other systems. This result strengthens the model's main feature: rather than relying on historical mappings, it applies a context-aware reasoning based on fuzzy logic for each forecast cycle. When the past adjusted forecasts deviate too much from the observations, the neural network learns these error correction patterns, which increases adaptability. All these mechanisms enable NFAS to maintain accuracy and stability under excessive noise that would otherwise destabilize more rigid systems like ARIMA, or even classical LSTM networks.

#### B. System Transparency and Decision Traceability

Like most modern forecasting systems, NFAS is required to be explainable not only for regulatory purposes but also to increase user trust. NFAS has clear advantages over black-box systems in this regard. The fuzzy inference engine works with defined linguistic rules, which are placeable, explorable, and verifiable by domain experts. These rules form, in a simple manner, the model interfaces that can be easily interrogated by business analysts and decision makers to understand the basis for the specific forecast output.

Alongside universal transparency made possible by interpretable rule bases, NFAS also offers local interpretability. For each prediction made, the system is capable of tracing and explaining which rules were activated, how strongly they were activated, and the contribution made by each input feature. This trackability enables stakeholders to assess and improve the model based on their domain knowledge instead of mindless faith. In working systems, these features are usually incorporated in dashboards or visual analytic tools that provide not only the predictions but also the accompanying explanation.

As an example, if there is an unexpected increase in the predicted energy demand, the NFAS can show that the higher temperature and weekday load rules were the major contributors. The model would further demonstrate that there was low pressure and humidity in that case, allowing operators greater confidence in understanding the system and taking action.

#### C. Usability in Real-Time Forecasting Applications

A variety of sectors, such as smart grid, logistics, industrial automation, and even healthcare, require real-time decisionmaking. Forecasting systems in these environments work in automation but have to optimize for accuracy, speed, and transparency. Usability constraints were specified in the design of the NFAS. It enables rapid inference through modular pipelining, lightweight neural units, and rule pruning that minimize computation while maintaining sufficiency.

NFAS is not like deep learning models that depend on running a certain number of batches to remain current. Its logic can be updated incrementally and selectively. Thus, its fuzzy rule base or weight matrices can be updated in response to performance levels or within timeframe defined windows using what is known as a responsive model. Furthermore, this system allows asynchronous learning modes where alteration of rules or weights is done in threads running in parallel without interrupting other prediction cycles.

The system's architectural flexibility allows deploying its components on edge devices as well as on distributed cloud systems with ease. Depending on the scenario, specific components of NFAS, such as the fuzzification engine or the neural tuner, can be packaged into containers and deployed onto edge devices. This allows the model to be embedded into IoT ecosystems, industrial monitoring stations, and handheld business intelligence devices to conduct source adaptive forecasting at the data generation point.

#### D. Recommendations for Deployment and Integration

A few suggestions can be identified for successfully deploying an NFAS in an enterprise environment. Primarily, the integration of the model with the data infrastructure is critical. NFAS should be connected to active data feeding systems, like real-time data streams with Apache Kafka or SAP BTP Event Mesh, for coherent overlap of input streams with the missing value forecasting engine. Included into input filtering modules, standardization and lag feature creation should be made as automatic processes that work on new data streams.

Moreover, enabling monitoring and governance of the model is recommended. This includes capturing rule activation counts, monitoring the forecast error, and determining thresholds for model re-training or rule re-evaluation. These measures are essential for the preservation of system integrity and stopping drift during prolonged operational periods.

Third, the design of the user interface should concentrate on visualizing the reasoning path of the model. Interactive dashboards can allow users to see the active rules, contribution scores of input features, and the confidence level of predictions simultaneously. This layer of interpretability not only assists in overseeing human activity, but also fosters the acceptance of artificial intelligence forecasts in the decision-making process.

Lastly, the NFAS architecture can be expanded to enable multi-modal forecasting by merging it with ensemble configurations or attention-based filters. In multi-dimensional cases, the use of transformer models or temporal convolutional layers using NFAS in a hybrid architecture may improve performance with the loss of explainability.

To sum up, NFAS provides a powerful and flexible tool for intelligent forecasting in the presence of non-linear dynamics and temporal change. It addresses the deficiency of high accuracy in forecasting with the need for comprehensive decision-support, making it greatly suitable for real-time mission critical applications where the balance between accuracy and explainability is essential.

#### VIII. CONCLUSION AND FUTURE DIRECTIONS

With the purpose of intelligent forecasting in nonlinear, dynamic environments, this study proposed a Neuro-Fuzzy Adaptive System (NFAS). By integrating neural networks' flexibility with the comprehensibility of fuzzy logic, NFAS outperformed ARIMA, LSTM, and ANFIS models in almost all experiments. It produced lower error rates irrespective of robustness to noise and concept drift, as well as high accuracy over short, medium and long-range forecasts. In addition, the system was accurate over short, medium, and long-range forecasts. The modular structure of the system allows for easy traceable decision-making based on rules and real-time adaptability. Therefore, it is suitable for highly sensitive applications in the energy, finance, and supply chain industries.

In the case of forecasting where complexity is everincreasing, NFAS provides a solution that is scale-able and interpretable, aiding in bridging the gap between humanreadable logic and sophisticated learning systems. NFAS paves the way for further innovations in intelligent system design. Further steps can include enhancing the fuzzy rule set's evolution and neural convergence by incorporating metaheuristic optimization techniques as well as integrating XAI frameworks to better explain the prediction made by the neurons. These improvements would make NFAS more reliable and transparent, supporting the deployment of ethical AI.

#### REFERENCES

- Makridakis, Spyros, Evangelos Spiliotis, and Vassilios Assimakopoulos. "Statistical and Machine Learning forecasting methods: Concerns and ways forward." PloS one 13.3 (2018): e0194889.
- [2] Doshi-Velez, Finale, and Been Kim. "Towards a rigorous science of interpretable machine learning." arXiv preprint arXiv:1702.08608 (2017).
- [3] Jang, Jyh-Shing Roger, Chuen-Tsai Sun, and Eiji Mizutani. "Neuro-fuzzy and soft computing-a computational approach to learning and machine intelligence [Book Review]." IEEE Transactions on automatic control 42.10 (1997): 1482-1484.
- [4] Sprott, Julien Clinton. Elegant chaos: algebraically simple chaotic flows. World Scientific, 2010.
- [5] Gama, João, et al. "A survey on concept drift adaptation." ACM computing surveys (CSUR) 46.4 (2014): 1-37.
- [6] Lu, Jie, et al. "Learning under concept drift: A review." IEEE transactions on knowledge and data engineering 31.12 (2018): 2346-2363.
- [7] Talpur, Noureen, et al. "Deep Neuro-Fuzzy System application trends, challenges, and future perspectives: A systematic survey." Artificial intelligence review 56.2 (2023): 865-913.
- [8] Guerra, Maria IS, et al. "Survey on adaptative neural fuzzy inference system (ANFIS) architecture applied to photovoltaic systems." Energy Systems 15.2 (2024): 505-541.
- [9] Hyndman, Rob J., and George Athanasopoulos. Forecasting: principles and practice. OTexts, 2018.
- [10] Makridakis, Spyros, Evangelos Spiliotis, and Vassilios Assimakopoulos. "Statistical and Machine Learning forecasting methods: Concerns and ways forward." PloS one 13.3 (2018): e0194889.
- [11] Bandara, Kasun, Christoph Bergmeir, and Slawek Smyl. "Forecasting across time series databases using recurrent neural networks on groups of similar series: A clustering approach." Expert systems with applications 140 (2020): 112896.
- [12] Mendel, Jerry M. "Uncertain rule-based fuzzy systems." Introduction and new directions 684 (2017).
- [13] Kaynak, Okyay, et al., eds. Computational intelligence: Soft computing and fuzzy-neuro integration with applications. Vol. 162. Springer Science & Business Media, 2012.
- [14] Jain, Geerisha. "Application of Machine Learning in Drug Discovery and Development Lifecycle." Int J Med Phar Drug Re 16 (2022).
- [15] Ferdaus, Md Meftahul, et al. "PAC: A novel self-adaptive neuro-fuzzy controller for micro aerial vehicles." Information sciences 512 (2020): 481-505.